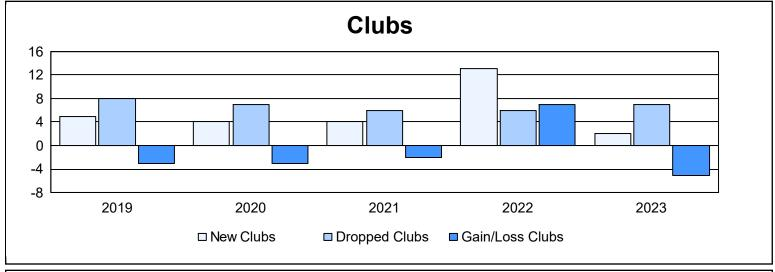
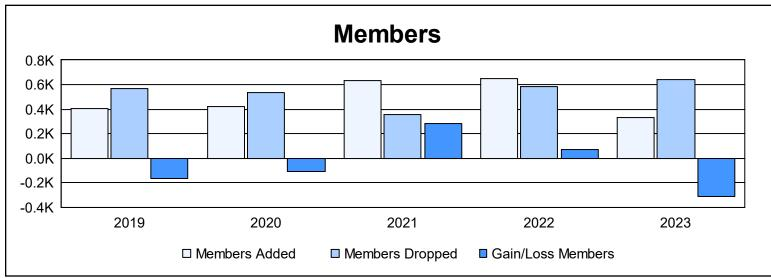
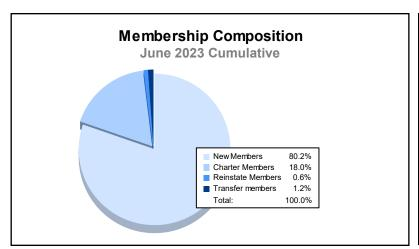
District 354 C

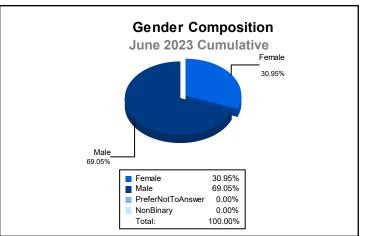
As of June 2023 Cumulative

| Year | New Clubs | Dropped Clubs | Gain/ Loss Clubs | New Members | Charter Members | Reinstate Members | Transfer Members | Total Member Added | Total Members Dropped | Gain/ Loss Members |
|-----------|--------------|------------------|------------------------|----------------|--------------------|----------------------|---------------------|--------------------------|-----------------------------|--------------------------|
| 2018-2019 | 5 | 8 | -3 | 275 | 107 | 18 | 7 | 407 | 571 | -164 |
| 2019-2020 | 4 | 7 | -3 | 214 | 173 | 22 | 14 | 423 | 534 | -111 |
| 2020-2021 | 4 | 6 | -2 | 479 | 119 | 30 | 5 | 633 | 352 | 281 |
| 2021-2022 | 13 | 6 | 7 | 181 | 445 | 3 | 22 | 651 | 583 | 68 |
| 2022-2023 | 2 | 7 | -5 | 263 | 59 | 2 | 4 | 328 | 638 | -310 |
| Average | 6 | 7 | -1 | 282 | 181 | 15 | 10 | 488 | 536 | -47 |









MBR0065 Page 2 of 2 5/10/2024 0:27:14PM